THE POINTE AT GLEN CREEK



ADDRESS

645 9th Street NW, Salem, OR

AVAILABLE SPACE

• 1,605 SF

RENTAL RATE

Please call for details

HIGHLIGHTS


- Located on the highly trafficked corner of Wallace Road and Glen Creek Road in West Salem!
- Contemporary construction designed by Salem architects CB Two.
- Shadow anchored by Roth's Fresh Markets.
- Tenants in the center include OnPoint Community Credit Union, Gentle Dental, Mud Bay, Gilgamesh Brewing, DaVita Dialysis and Milan Laser Hair Removal.
- Generous Tenant move-in package available now!

TRAFFIC COUNTS

Wallace Road - 40,775 ('22) Glen Creek Road - 12,204 ADT ('22)





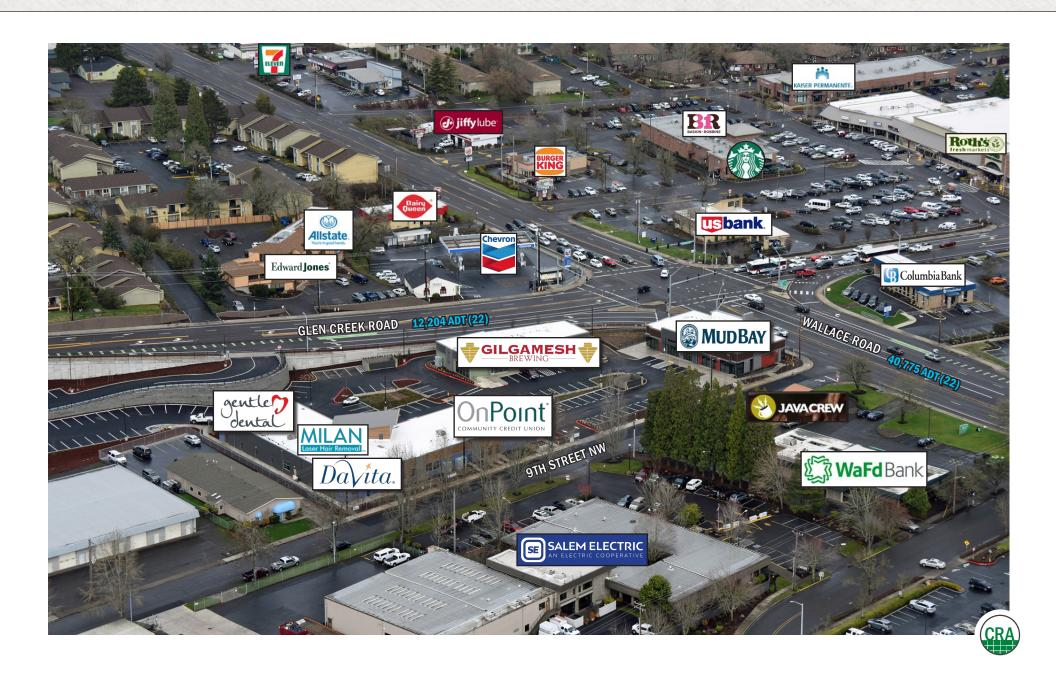




THE POINTE AT GLEN CREEK 645 9TH STREET NW

AERIAL | CLOSE-IN

SALEM, OR



SITE PLAN | AVAILABLE SIGNAGE

SALEM, OR



SALEM, OR

THE POINTE AT GLEN CREEK

GLEN CREEK RD NW





THE POINTE AT GLEN CREEK 645 9TH STREET NW

DEMOGRAPHIC SUMMARY

SALEM, OR

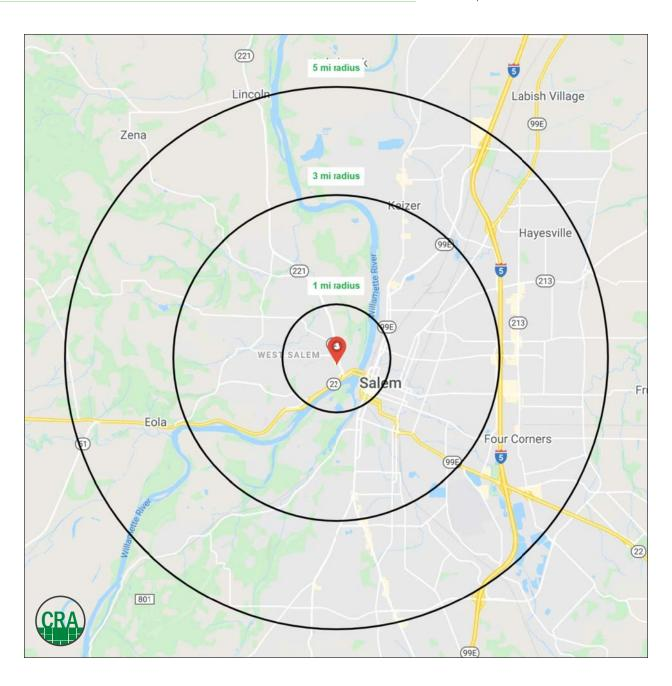
Source: Regis – SitesUSA (2022)	1 MILE	3 MILE	5 MILE
Estimated Population 2021	11,800	89,665	214,841
Projected Population 2026	12,722	93,444	223,025
Average HH Income	\$71,520	\$78,396	\$78,037
Median Home Value	\$255,923	\$289,559	\$284,303
Daytime Demographics 16+	11,428	91,743	173,011
Some College or Higher	70.1%	65.8%	60.7%

214,841

Estimated Population 5 MILE RADIUS

34.9

Median Age 1 MILE RADIUS



Summary Profile

2010-2020 Census, 2021 Estimates with 2026 Projections Calculated using Weighted Block Centroid from Block Groups



Lat/Lon: 44.9503/-123.0528

The Pointe at Glen Creek	1 mi	3 mi	5 mi
Salem, OR 97304	radius	radius	radius
Population	<u> </u>		
2021 Estimated Population	11,800	89,665	214,841
2026 Projected Population	12,722	93,444	223,025
2020 Census Population	10,068	89,271	214,260
2010 Census Population	8,793	80,716	195,221
Projected Annual Growth 2021 to 2026	1.6%	0.8%	0.8%
Historical Annual Growth 2010 to 2021	3.1%	1.0%	0.9%
2021 Median Age	34.9	35.5	35.3
Households			
2021 Estimated Households	4,814	33,310	78,312
2026 Projected Households	5,063	34,584	81,736
2020 Census Households	4,058	33,083	78,075
2010 Census Households	3,649	30,301	72,111
Projected Annual Growth 2021 to 2026	1.0%	0.8%	0.9%
Historical Annual Growth 2010 to 2021	2.9%	0.9%	0.8%
Race and Ethnicity			
2021 Estimated White	74.8%	67.5%	65.5%
2021 Estimated Black or African American	1.1%	4.1%	2.7%
2021 Estimated Asian or Pacific Islander	3.2%	4.9%	4.7%
2021 Estimated American Indian or Native Alaskan	1.5%	1.5%	1.6%
2021 Estimated Other Races	19.4%	21.9%	25.5%
2021 Estimated Hispanic	18.1%	22.6%	27.3%
Income			
2021 Estimated Average Household Income	\$71,520	\$78,396	\$78,037
2021 Estimated Median Household Income	\$64,786	\$64,835	\$65,039
2021 Estimated Per Capita Income	\$29,588	\$29,995	\$28,907
Education (Age 25+)			
2021 Estimated Elementary (Grade Level 0 to 8)	5.4%	5.1%	6.9%
2021 Estimated Some High School (Grade Level 9 to 11)	4.6%	5.6%	6.7%
2021 Estimated High School Graduate	19.8%	23.4%	25.7%
2021 Estimated Some College	27.7%	26.5%	25.9%
2021 Estimated Associates Degree Only	8.4%	8.4%	8.6%
2021 Estimated Bachelors Degree Only	19.6%	18.3%	16.2%
2021 Estimated Graduate Degree	14.2%	12.6%	10.0%
Business			
2021 Estimated Total Businesses	860	4,930	9,139
2021 Estimated Total Employees	7,794	61,231	102,097
2021 Estimated Employee Population per Business	9.1	12.4	11.2
2021 Estimated Residential Population per Business	13.7	18.2	23.5





Licensed brokers in Oregon & Washington

 \bigcirc 15350 SW Sequoia Parkway, Suite 198 • Portland, Oregon 97224 www.cra-nw.com \bigcirc 503.274.0211